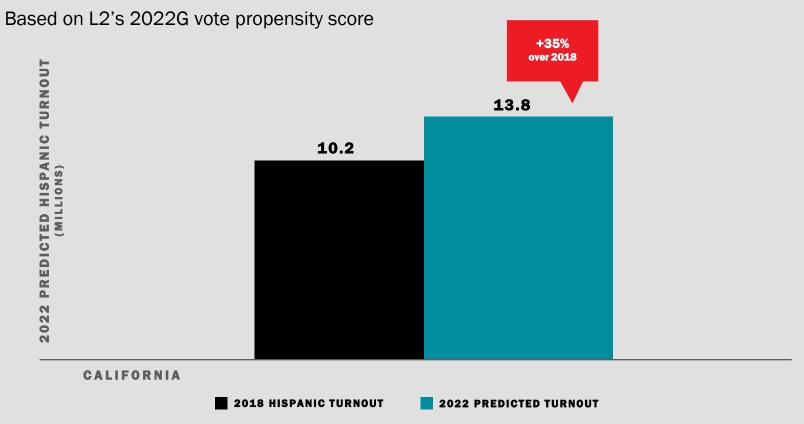




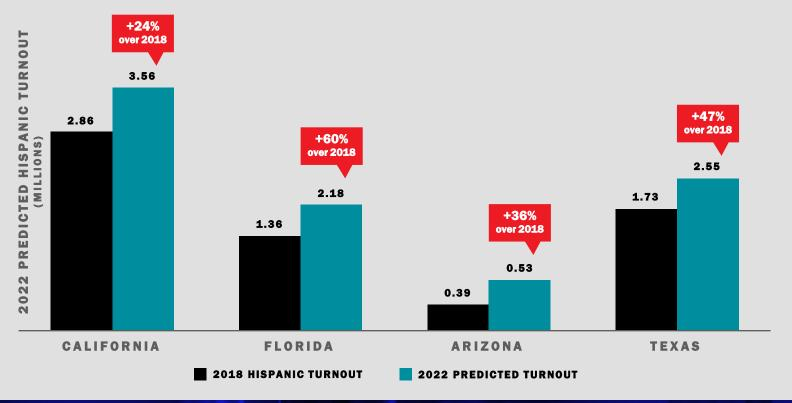
Predicted 2022 Hispanic turnout Nationwide





Predicted 2022 Hispanic turnout in key states

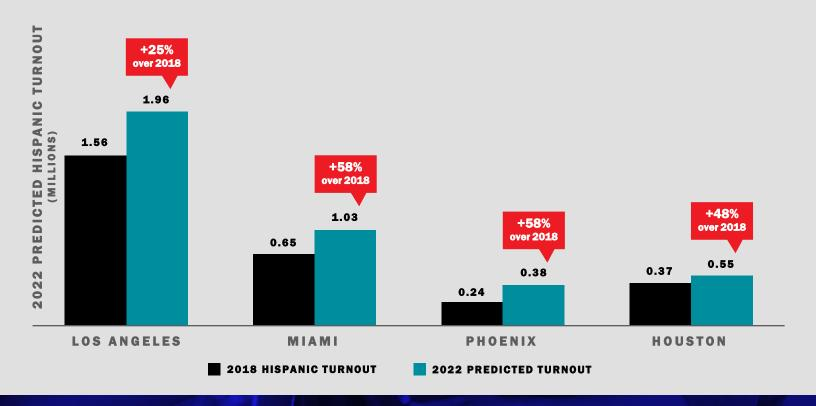
Based on L2's 2022G vote propensity score





Predicted 2022 Hispanic turnout in key DMAs

Based on L2's 2022G vote propensity score





Updated, to be reviewed

Implications

- Hispanic voters are energized and will make a difference in 2022...and beyond
- Hispanic voters are younger with a longer life expectancy offering greater political value over time
- New voter registration among Hispanics has taken massive leaps in key states and is expected to grow even more

- Turnout expected to grow an average
 30% in key battle ground states
- On average, 27% of Hispanic voters in key battlefield states are Non Party

 Hispanic early voting especially among younger adults is growing faster than older voters



